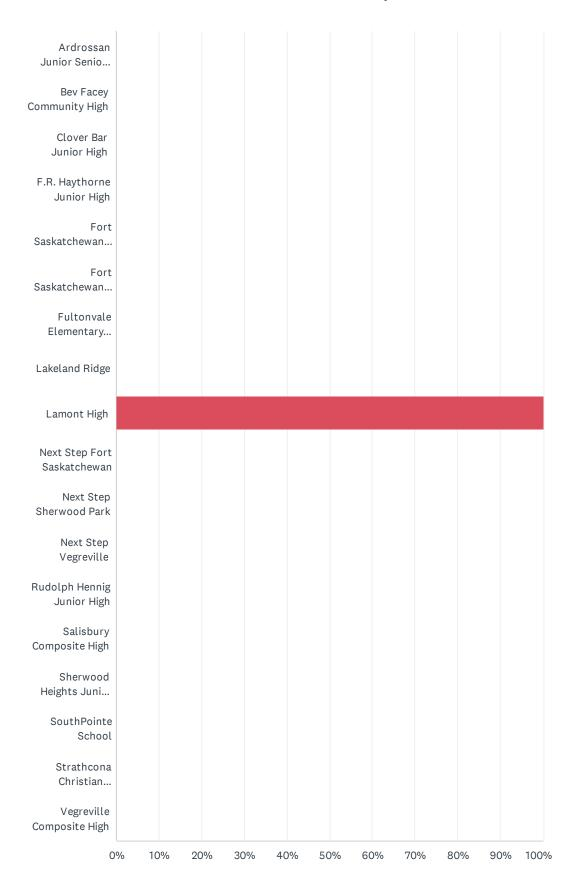
Q1 What school do you currently attend?

Answered: 96 Skipped: 0

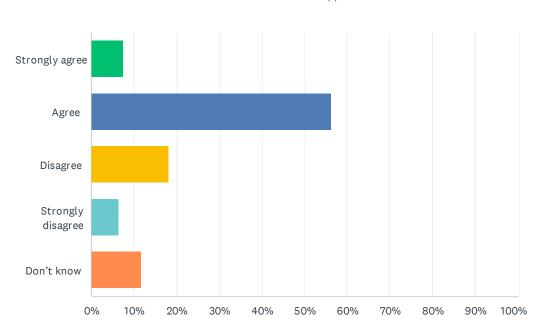


2023-24 EIPS Annual Feedback Survey: For Students

| ANSWER CHOICES | RESPONSES | |
|--|-----------|----|
| Ardrossan Junior Senior High | 0.00% | 0 |
| Bev Facey Community High | 0.00% | 0 |
| Clover Bar Junior High | 0.00% | 0 |
| F.R. Haythorne Junior High | 0.00% | 0 |
| Fort Saskatchewan Christian | 0.00% | 0 |
| Fort Saskatchewan High | 0.00% | 0 |
| Fultonvale Elementary Junior High | 0.00% | 0 |
| Lakeland Ridge | 0.00% | 0 |
| Lamont High | 100.00% | 96 |
| Next Step Fort Saskatchewan | 0.00% | 0 |
| Next Step Sherwood Park | 0.00% | 0 |
| Next Step Vegreville | 0.00% | 0 |
| Rudolph Hennig Junior High | 0.00% | 0 |
| Salisbury Composite High | 0.00% | 0 |
| Sherwood Heights Junior High | 0.00% | 0 |
| SouthPointe School | 0.00% | 0 |
| Strathcona Christian Academy Secondary | 0.00% | 0 |
| Vegreville Composite High | 0.00% | 0 |
| TOTAL | | 96 |

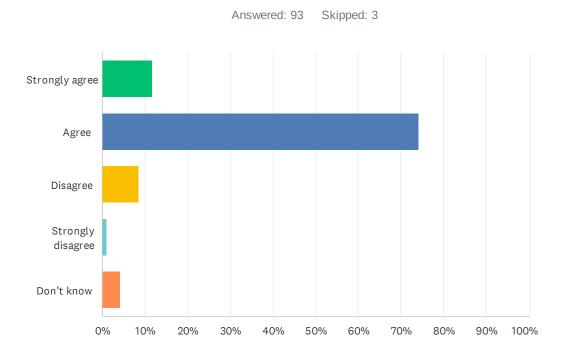
Q2 At school, my individual learning needs are met.





| ANSWER CHOICES | RESPONSES | |
|-------------------|-----------|----|
| Strongly agree | 7.45% | 7 |
| Agree | 56.38% | 53 |
| Disagree | 18.09% | 17 |
| Strongly disagree | 6.38% | 6 |
| Don't know | 11.70% | 11 |
| TOTAL | | 94 |

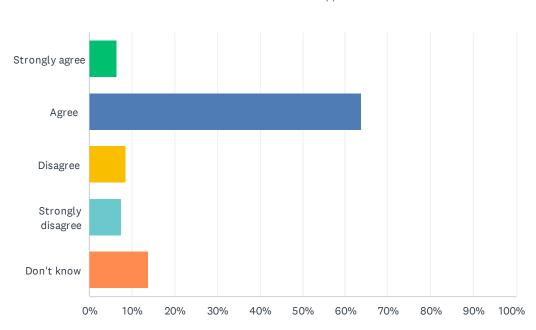
Q3 At school, I'm encouraged to do my best.



| ANSWER CHOICES | RESPONSES | |
|-------------------|-----------|----|
| Strongly agree | 11.83% | 11 |
| Agree | 74.19% | 69 |
| Disagree | 8.60% | 8 |
| Strongly disagree | 1.08% | 1 |
| Don't know | 4.30% | 4 |
| TOTAL | | 93 |

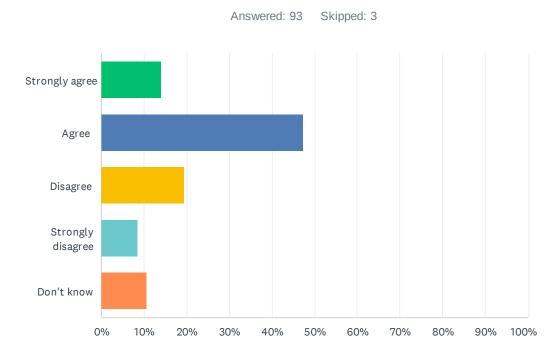
Q4 I'm demonstrating growth in literacy.





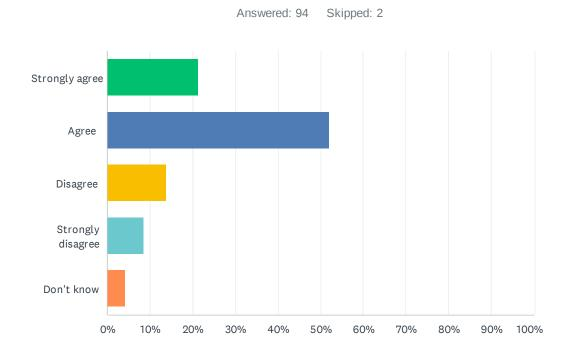
| ANSWER CHOICES | RESPONSES | |
|-------------------|-----------|----|
| Strongly agree | 6.38% | 6 |
| Agree | 63.83% | 60 |
| Disagree | 8.51% | 8 |
| Strongly disagree | 7.45% | 7 |
| Don't know | 13.83% | 13 |
| TOTAL | | 94 |

Q5 I'm demonstrating growth in numeracy.



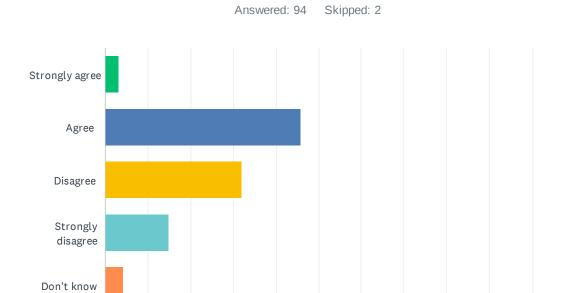
| ANSWER CHOICES | RESPONSES | |
|-------------------|-----------|----|
| Strongly agree | 13.98% | 13 |
| Agree | 47.31% | 44 |
| Disagree | 19.35% | 18 |
| Strongly disagree | 8.60% | 8 |
| Don't know | 10.75% | 10 |
| TOTAL | | 93 |

Q6 I have an understanding of First Nations, Métis and Inuit culture and history.



| ANSWER CHOICES | RESPONSES | |
|-------------------|-----------|----|
| Strongly agree | 21.28% | 20 |
| Agree | 52.13% | 49 |
| Disagree | 13.83% | 13 |
| Strongly disagree | 8.51% | 8 |
| Don't know | 4.26% | 4 |
| TOTAL | | 94 |

Q7 I'm learning the knowledge, skills and attitudes necessary to be successful in life.



40%

50%

60%

70%

80%

0%

10%

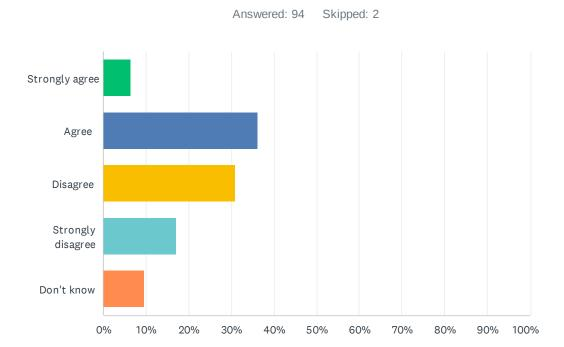
20%

30%

| ANSWER CHOICES | RESPONSES | |
|-------------------|-----------|----|
| Strongly agree | 3.19% | 3 |
| Agree | 45.74% | 43 |
| Disagree | 31.91% | 30 |
| Strongly disagree | 14.89% | 14 |
| Don't know | 4.26% | 4 |
| TOTAL | | 94 |

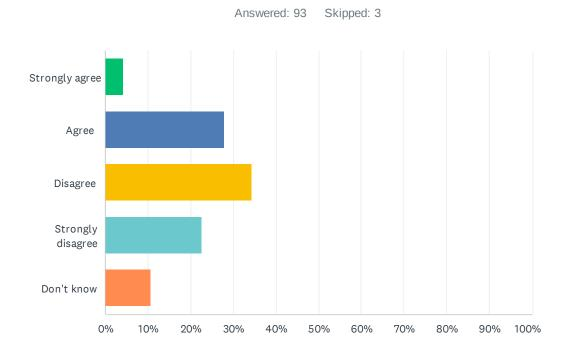
90% 100%

Q8 I feel supported by my school as I prepare for life beyond high school.



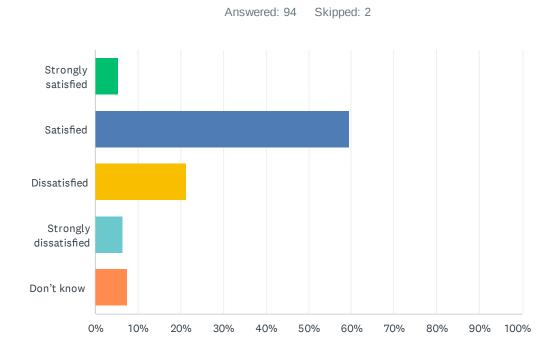
| ANSWER CHOICES | RESPONSES | |
|-------------------|-----------|----|
| Strongly agree | 6.38% | 6 |
| Agree | 36.17% | 34 |
| Disagree | 30.85% | 29 |
| Strongly disagree | 17.02% | 16 |
| Don't know | 9.57% | 9 |
| TOTAL | | 94 |

Q9 I find my school work interesting and am engaged in my learning.



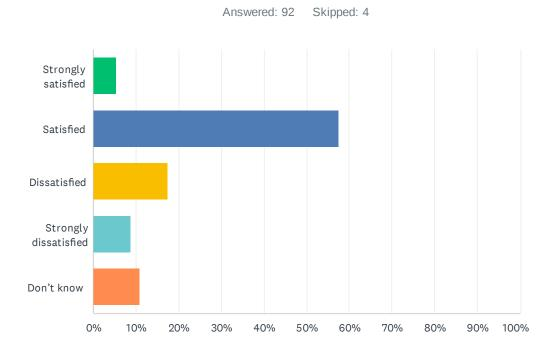
| ANSWER CHOICES | RESPONSES | |
|-------------------|-----------|----|
| Strongly agree | 4.30% | 4 |
| Agree | 27.96% | 26 |
| Disagree | 34.41% | 32 |
| Strongly disagree | 22.58% | 21 |
| Don't know | 10.75% | 10 |
| TOTAL | | 93 |

Q10 How satisfied are you with the quality of education you're receiving at your school?



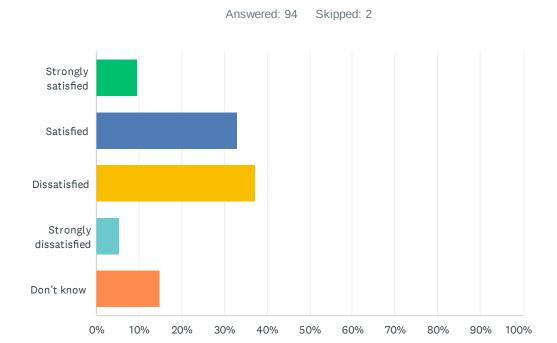
| ANSWER CHOICES | RESPONSES | |
|-----------------------|-----------|----|
| Strongly satisfied | 5.32% | 5 |
| Satisfied | 59.57% | 56 |
| Dissatisfied | 21.28% | 20 |
| Strongly dissatisfied | 6.38% | 6 |
| Don't know | 7.45% | 7 |
| TOTAL | | 94 |

Q11 How satisfied are you with the quality of teaching you're receiving?



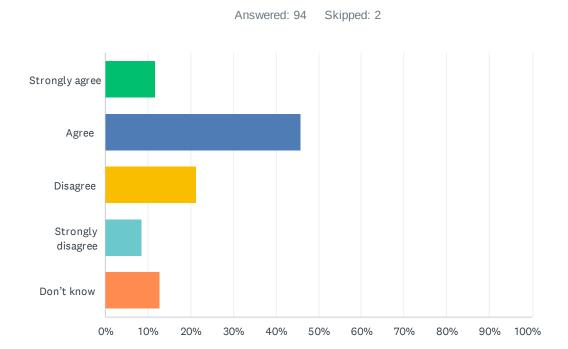
| ANSWER CHOICES | RESPONSES | |
|-----------------------|-----------|----|
| Strongly satisfied | 5.43% | 5 |
| Satisfied | 57.61% | 53 |
| Dissatisfied | 17.39% | 16 |
| Strongly dissatisfied | 8.70% | 8 |
| Don't know | 10.87% | 10 |
| TOTAL | | 92 |

Q12 How satisfied are you with the leadership at your school?



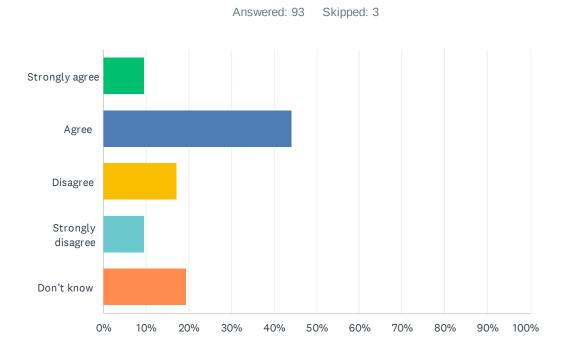
| ANSWER CHOICES | RESPONSES | |
|-----------------------|-----------|----|
| Strongly satisfied | 9.57% | 9 |
| Satisfied | 32.98% | 31 |
| Dissatisfied | 37.23% | 35 |
| Strongly dissatisfied | 5.32% | 5 |
| Don't know | 14.89% | 14 |
| TOTAL | | 94 |

Q13 My school encourages students to be responsible, respectful and engaged citizens.



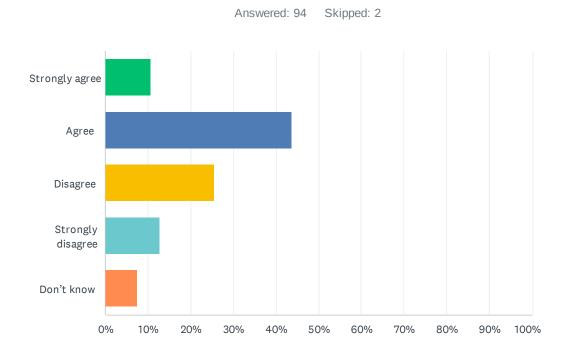
| ANSWER CHOICES | RESPONSES | |
|-------------------|-----------|----|
| Strongly agree | 11.70% | 11 |
| Agree | 45.74% | 43 |
| Disagree | 21.28% | 20 |
| Strongly disagree | 8.51% | 8 |
| Don't know | 12.77% | 12 |
| TOTAL | | 94 |

Q14 The staff at my school care about me.



| ANSWER CHOICES | RESPONSES | |
|-------------------|-----------|----|
| Strongly agree | 9.68% | 9 |
| Agree | 44.09% | 41 |
| Disagree | 17.20% | 16 |
| Strongly disagree | 9.68% | 9 |
| Don't know | 19.35% | 18 |
| TOTAL | | 93 |

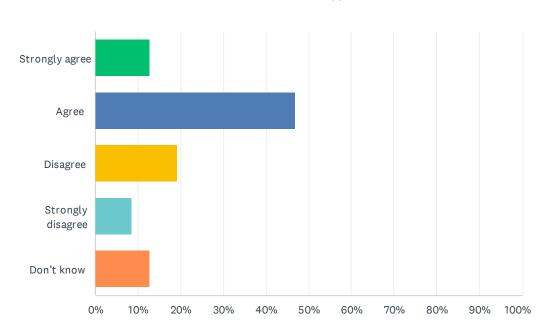
Q15 My school expects students to behave responsibly, and if not, they're dealt with fairly.



| ANSWER CHOICES | RESPONSES | |
|-------------------|-----------|----|
| Strongly agree | 10.64% | 10 |
| Agree | 43.62% | 41 |
| Disagree | 25.53% | 24 |
| Strongly disagree | 12.77% | 12 |
| Don't know | 7.45% | 7 |
| TOTAL | | 94 |

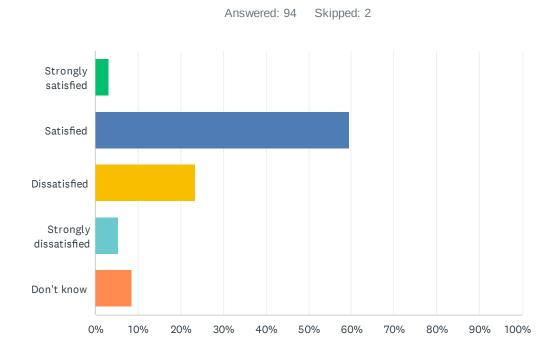
Q16 My school is safe.

Answered: 94 Skipped: 2



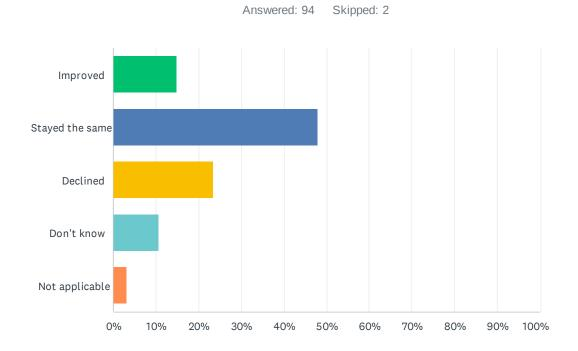
| ANSWER CHOICES | RESPONSES | |
|-------------------|-----------|----|
| Strongly agree | 12.77% | 12 |
| Agree | 46.81% | 44 |
| Disagree | 19.15% | 18 |
| Strongly disagree | 8.51% | 8 |
| Don't know | 12.77% | 12 |
| TOTAL | | 94 |

Q17 How satisfied are you with the resources available to support your learning?



| ANSWER CHOICES | RESPONSES | |
|-----------------------|-----------|----|
| Strongly satisfied | 3.19% | 3 |
| Satisfied | 59.57% | 56 |
| Dissatisfied | 23.40% | 22 |
| Strongly dissatisfied | 5.32% | 5 |
| Don't know | 8.51% | 8 |
| TOTAL | | 94 |

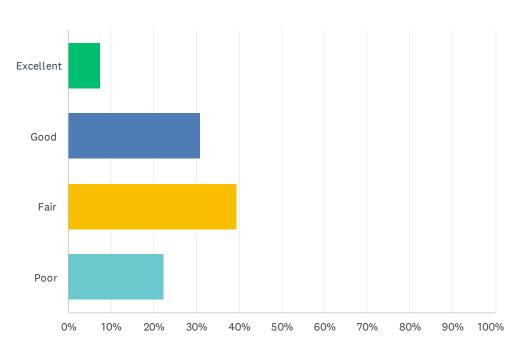
Q18 In your opinion, has the quality of education you've experienced improved, stayed the same or declined in the past three years?



| ANSWER CHOICES | RESPONSES | |
|-----------------|-----------|----|
| Improved | 14.89% | 14 |
| Stayed the same | 47.87% | 45 |
| Declined | 23.40% | 22 |
| Don't know | 10.64% | 10 |
| Not applicable | 3.19% | 3 |
| TOTAL | | 94 |

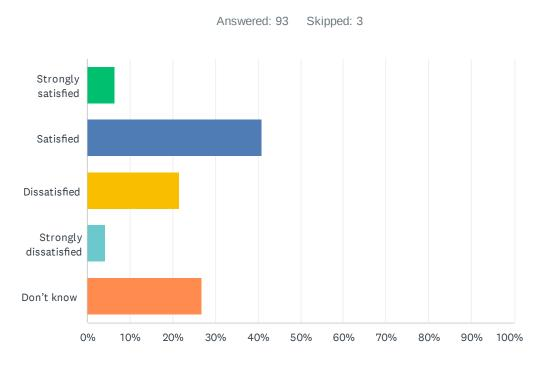
Q19 How do you rate the physical condition of your school?





| ANSWER CHOICES | RESPONSES | |
|----------------|-----------|----|
| Excellent | 7.45% | 7 |
| Good | 30.85% | 29 |
| Fair | 39.36% | 37 |
| Poor | 22.34% | 21 |
| TOTAL | | 94 |

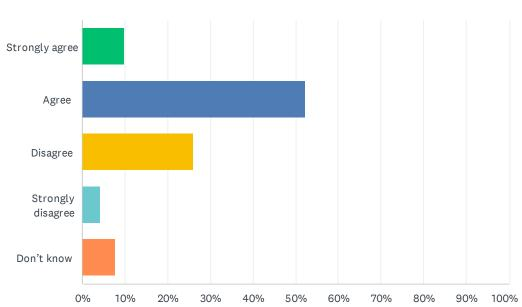
Q20 How satisfied are you with the opportunities provided for your parents and caregivers to be involved in your education? Refer to the EIPS Parent Engagement overview for examples of involvement and engagement opportunities that help support student success.



| ANSWER CHOICES | RESPONSES | |
|-----------------------|-----------|----|
| Strongly satisfied | 6.45% | 6 |
| Satisfied | 40.86% | 38 |
| Dissatisfied | 21.51% | 20 |
| Strongly dissatisfied | 4.30% | 4 |
| Don't know | 26.88% | 25 |
| TOTAL | | 93 |

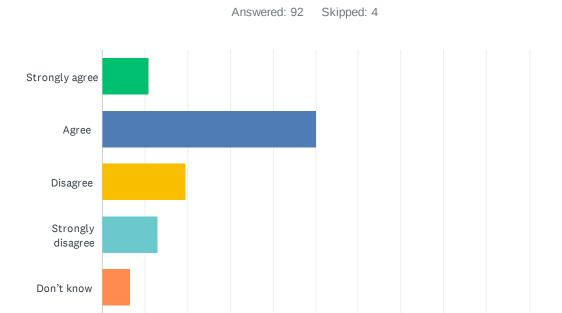
Q21 Teachers keep me informed about my progress and achievement in my courses.





| ANSWER CHOICES | RESPONSES | |
|-------------------|-----------|----|
| Strongly agree | 9.78% | 9 |
| Agree | 52.17% | 48 |
| Disagree | 26.09% | 24 |
| Strongly disagree | 4.35% | 4 |
| Don't know | 7.61% | 7 |
| TOTAL | | 92 |

Q22 I can openly and honestly communicate with teachers, staff and students at my school.



40%

50%

60%

70%

80%

90% 100%

0%

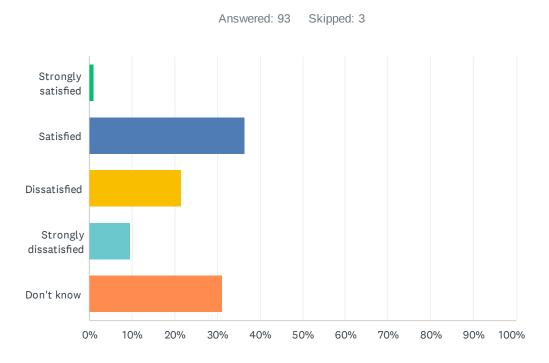
10%

20%

30%

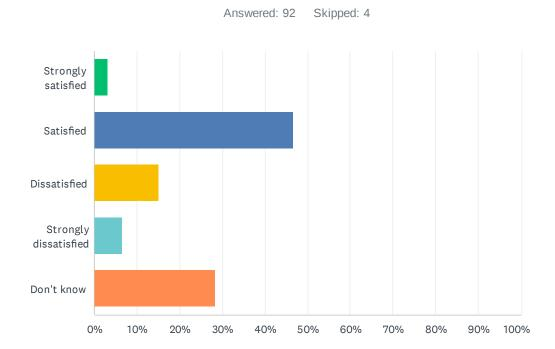
| ANSWER CHOICES | RESPONSES | |
|-------------------|-----------|----|
| Strongly agree | 10.87% | 10 |
| Agree | 50.00% | 46 |
| Disagree | 19.57% | 18 |
| Strongly disagree | 13.04% | 12 |
| Don't know | 6.52% | 6 |
| TOTAL | | 92 |

Q23 How satisfied are you with the Division's commitment to engaging stakeholders—including students—about matters that affect decision-making and public education?



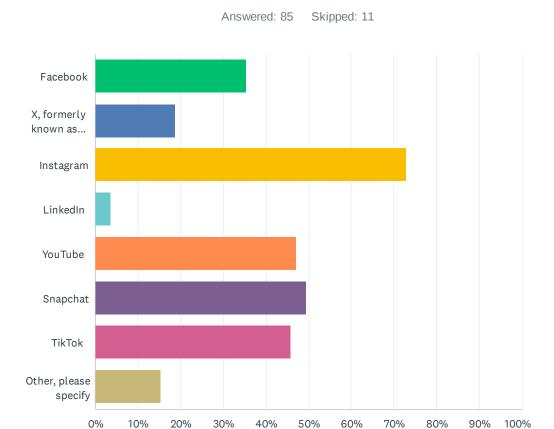
| ANSWER CHOICES | RESPONSES | |
|-----------------------|-----------|----|
| Strongly satisfied | 1.08% | 1 |
| Satisfied | 36.56% | 34 |
| Dissatisfied | 21.51% | 20 |
| Strongly dissatisfied | 9.68% | 9 |
| Don't know | 31.18% | 29 |
| TOTAL | | 93 |

Q24 How satisfied are you with the Division's commitment to advocating for public education?



| ANSWER CHOICES | RESPONSES | |
|-----------------------|-----------|----|
| Strongly satisfied | 3.26% | 3 |
| Satisfied | 46.74% | 43 |
| Dissatisfied | 15.22% | 14 |
| Strongly dissatisfied | 6.52% | 6 |
| Don't know | 28.26% | 26 |
| TOTAL | | 92 |

Q25 The Division and schools often share news and information on social media. Which of the following social media platforms do you use? Check all that apply.



| ANSWER CHOICES | RESPONSES | |
|------------------------------|-----------|----|
| Facebook | 35.29% | 30 |
| X, formerly known as Twitter | 18.82% | 16 |
| Instagram | 72.94% | 62 |
| LinkedIn | 3.53% | 3 |
| YouTube | 47.06% | 40 |
| Snapchat | 49.41% | 42 |
| TikTok | 45.88% | 39 |
| Other, please specify | 15.29% | 13 |
| Total Respondents: 85 | | |

DATE

3/21/2024 12:35 PM

3/21/2024 12:34 PM

OTHER, PLEASE SPECIFY

I dont

none

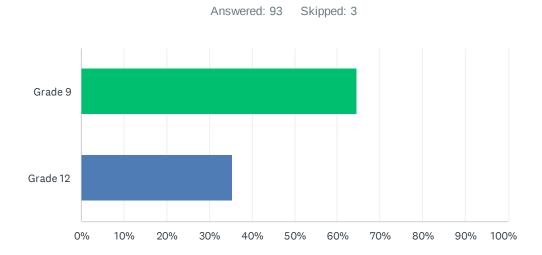
1

2

2023-24 EIPS Annual Feedback Survey: For Students

| 3 | Twitch | 3/19/2024 12:38 PM |
|----|--------------------|--------------------|
| 4 | Twitch | 3/19/2024 12:38 PM |
| 5 | none | 3/19/2024 8:58 AM |
| 6 | none | 3/19/2024 8:56 AM |
| 7 | vsco and bereal | 3/15/2024 12:47 PM |
| 8 | messenger | 3/15/2024 12:45 PM |
| 9 | Discord | 3/15/2024 12:43 PM |
| 10 | Discord | 3/15/2024 12:43 PM |
| 11 | dont know | 3/15/2024 12:40 PM |
| 12 | fortnight news.com | 3/15/2024 12:34 PM |
| 13 | Reddit | 3/15/2024 12:34 PM |

Q26 What grade are you currently in?



| ANSWER CHOICES | RESPONSES | |
|----------------|-----------|----|
| Grade 9 | 64.52% | 60 |
| Grade 12 | 35.48% | 33 |
| TOTAL | | 93 |